

Important Notice and Disclaimers

The information contained in this presentation (the "Presentation") has been prepared by NOVONIX Limited (ACN 157 690 830) ("the Company" or "NOVONIX") solely for information purposes and the Company is solely responsible for the contents of this Presentation. It is intended to be a summary of certain information relating to the Company as at the date of the Presentation and does not purport to be a complete description of NOVONIX or contain all the information necessary to make an investment decision. Accordingly, this Presentation is not intended to, and should not, form the basis for any investment or other financial decision with respect to the Company. Any reproduction or distribution of the Presentation, in whole or in part, or the disclosure of its contents, without prior consent of the Company, is prohibited.

Not an Offer

This Presentation does not constitute, nor does it form part of an offer to sell or purchase, or the solicitation of an offer to sell or purchase, any securities of the Company. This Presentation may not be used in connection with any offer or solicitation by anyone in any jurisdiction in which such offer or solicitation is not permitted by law or in which the person making the offer or solicitation is not qualified to do so or to any person to whom it is unlawful to make such offer or solicitation. Any offering of securities will be made only by means of a registration statement (including a prospectus) filed with the U.S. Securities and Exchange Commission (the "SEC"), after such registration statement becomes effective, or pursuant to an exemption from, or in a transaction not subject to, the registration requirements under the U.S. Securities Act of 1933, as amended. No such registration statement has become effective, as of the date of this Presentation.

Forward-Looking Statements

This Presentation contains forward-looking statements about the Company and the industry in which it operates. Forward looking statements can generally be identified by use of words such as "anticipate," "contemplate," "continue," "could," "estimate," "expect," "intend," "may," "plan," "potential," "predict," "should," "target," "will," or "would," or other similar expressions. The Company has based such statements on its current expectations and projections about future events and trends that it believes may affect its financial condition, results of operations, business strategy and financial needs. Such forward-looking statements involve and are subject to known and unknown risks, uncertainties and other factors which may cause the actual results, performance or achievements of the Company and/or its subsidiaries to be materially different from any future results, performance or achievements expressed or implied by the forward-looking information. Such factors include, among others, regulatory developments in the United States, Australia and other jurisdictions, the continuation of the Company's partnership with the Research Group of Dr. Mark Obrovac at Dalhousie University for the development of the Company's technology, the Company's ability to scale-up production of its anode or cathode materials and the Company's ability to attract and retain key management and technology personnel. Forward-looking statements are not guarantees of future performance or outcomes and that actual performance and outcomes may differ materially from those made in or suggested by the forward-looking statements contained in this Presentation to reflect events or circumstances after its date or to reflect new information or the occurrence of unanticipated events, except as required by law.

Industry and Market Data

This Presentation contains estimates and information concerning our industry and our business, including estimated market size and projected growth rates of the markets for our products. Unless otherwise expressly stated, we obtained this industry, business, market, and other information from reports, research surveys, studies and similar data prepared by third parties, industry, and general publications, government data and similar sources. This Presentation also includes certain information and data that is derived from internal research. While we believe that our internal research has not been verified by any third party.

Estimates and information concerning our industry and our business involve a number of assumptions and limitations. Although we are responsible for all of the disclosure contained in this Presentation and we believe the third-party market position, market opportunity and market size data included in this Presentation are reliable, we have not independently verified the accuracy or completeness of this third-party data. Information that is based on projections, assumptions and estimates of our future performance and the future performance of the industry in which we operate is necessarily subject to a high degree of uncertainty and risk due to a variety of factors, which could cause results to differ materially from those expressed in these publications and reports.

Trademarks, Service Marks and Trade Names

Throughout this Presentation, there are references to various trademarks, service marks and trade names that are used in the Company's business. "NOVONIX," the NOVONIX logo and other trademarks or service marks of NOVONIX appearing in this Presentation are the property of NOVONIX or its subsidiaries. Solely for convenience, the trademarks, service marks and trade names referred to in this Presentation are listed without the ® or ™ symbol, as applicable, but such references should not be construed as any indicator that their respective owners will not assert, to the fullest extent under applicable law, their right thereto. All other trademarks, trade names and service marks appearing in this Presentation are the property of their respective owners.



Providing Revolutionary Solutions to the Battery Industry

Investment Highlights



Leading U.S. based battery materials and technology Company with lower carbon footprint



Large and growing market for battery materials supported by localization efforts



Anode material facility build-out advancing and strengthening our strategic moat



Battery Technology Solutions provides competitive advantage to accelerate innovation



Customer and government financing support paving a path to profitability as a sector leader

NOVONIX



Riverside Facility in Tennessee



A Battery Materials and Technology Development Leader





- Leading domestic supplier of battery-grade synthetic graphite
- Large scale and sustainable production to advance North American battery supply chain
- Strategically positioned to accelerate clean energy transition through proprietary technology, advanced R&D and partnerships





- Develops industry leading lithiumion battery testing equipment while providing R&D services
- Competitive intelligence from unparalleled visibility across the entire industry drive value-add opportunities
- In-house testing technology drives advancements in a fraction of the industry standard



NOVONIX

- Leverages proprietary all-dry cathode synthesis technology to provide clean-energy solutions to the battery industry
- Dry process technology minimizes environmental impact while producing high performance materials
- Pilot will demonstrate large-scale production of up to 10 tonnes per annum

Synergistic operating structure provides competitive advantage and unlocks value-add opportunities



Capitalizing on the Growth Opportunity

The Opportunity

Focus on developing technologies and materials that are needed for long-life high-performance battery applications

Increased Demand

Global graphite demand for electric vehicles and energy storage systems is growing with forecasts of a 15x increase¹ in demand from 2021 to 2030

Localized Production

Execute phased growth strategy with roadmap to achieve North American production capacity of 150,000 metric tons of synthetic graphite per annum (tpa) by 2030

Battery Supply Chain

Commercialize NOVONIX proprietary pipeline of advanced battery technologies to accelerate the domestic clean energy transformation





1 – PWC, Gigafactories & Raw Materials August 2022



NOVONIX Proprietary Process Technology Leads the Clean Energy Transformation

NOVONIX ESG Commitment



Environmental

Life Cycle Assessment (LCA)¹ demonstrated a ~60% decrease in global warming potential (GWP) relative to conventional anode grade synthetic graphite versus Chinese product



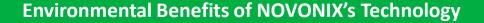
Social

The health, safety, and wellbeing of our employees and the communities we operate in are essential to NOVONIX's success and growth



Governance

NOVONIX believes corporate governance is central to its business objectives and a critical element contributing to the preservation of shareholder value





- Clean power sources²
- Highest purity input materials



- Proprietary furnace & process technology
- Increased energy efficiency
- No chemical purification

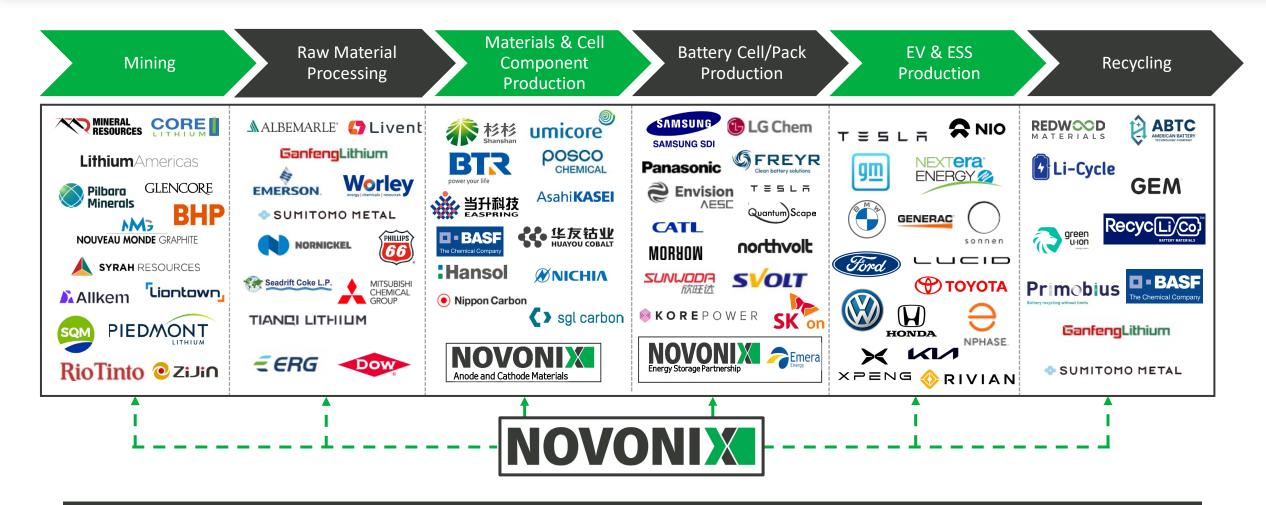


- NOVONIX's anode materials support higher-performance lithium-ion batteries resulting in longer life
- Negligible facility emissions

- 1 The Life Cycle Assessment (LCA) conducted by Minviro Ltd.
- 2 May FY2021 figures from Tennessee Valley Authority



NVX Plays a Critical Role in the Lithium-Ion Battery Value Chain

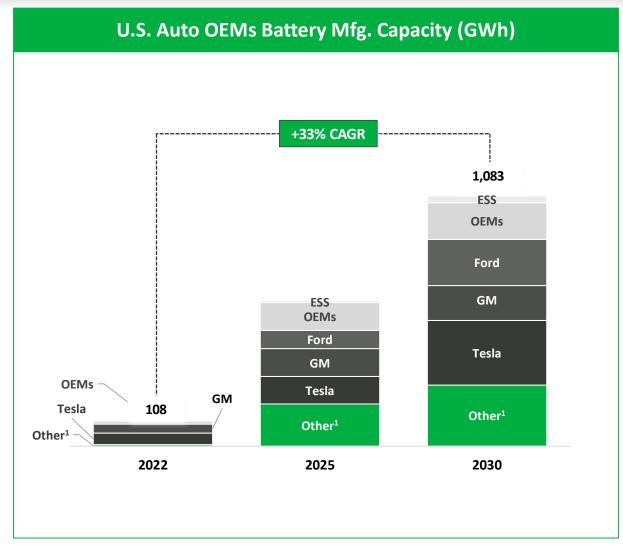


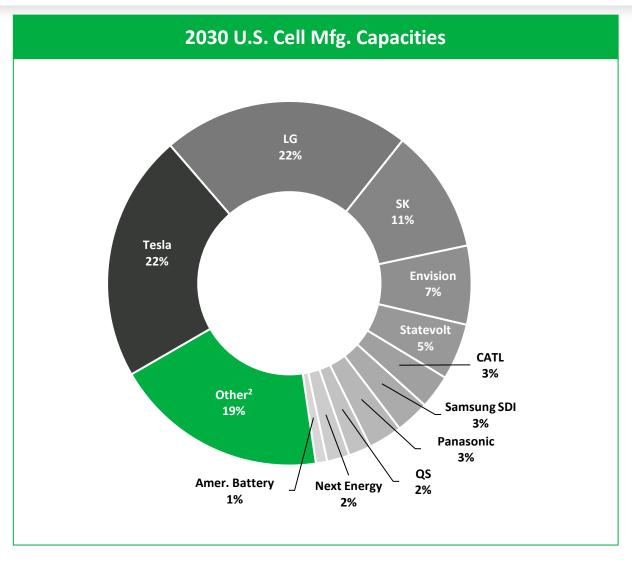
Visibility across the entire battery value chain provides competitive intelligence and attractive opportunities for NOVONIX

Note: Companies presented above are for indicative purposes only and not a representation of customer relationships.



Auto and Battery Cell Manufacturing Driving Market Demand



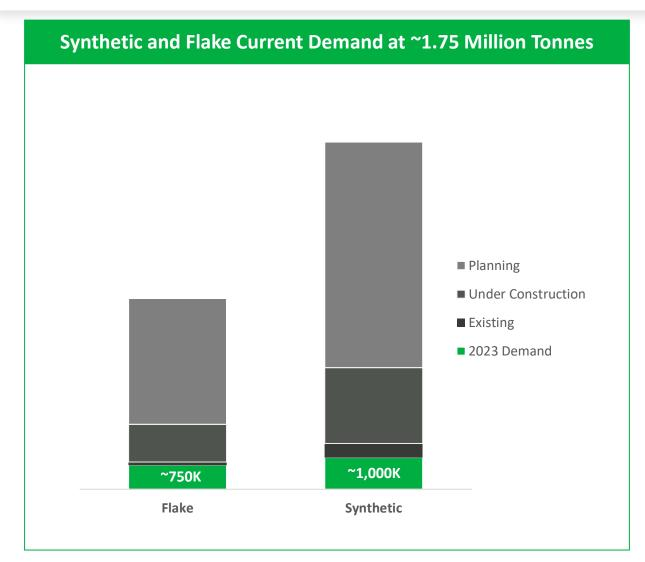


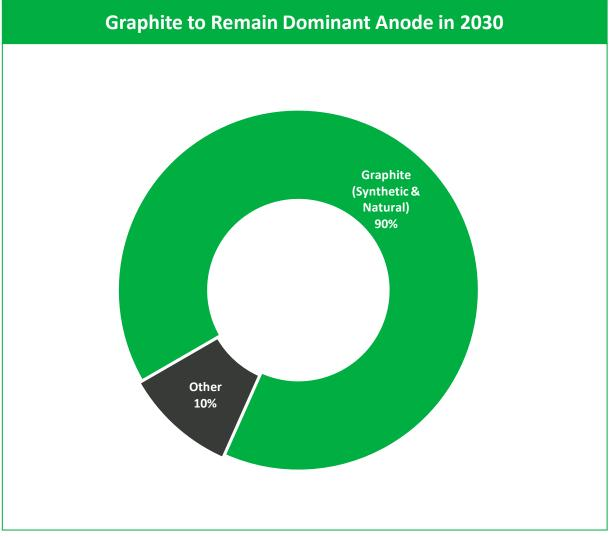
Source: Credit Suisse, Benchmark Minerals Intelligence, Company Reports 1 - Other includes Honda, Stellantis, BMW, Volkswagen and Toyota.

2 - Other includes Kore Power, Electrovaya, Freyr, IM3, Microvast, Toyota



Global Graphite Forecasts Stronger Synthetic Demand





Source: Benchmark Mineral Intelligence



Local Anode Material Supply Shortfalls Foreseen Globally



Source: Benchmark Mineral Intelligence, Company Reports, NVX estimates, all units in Thousands

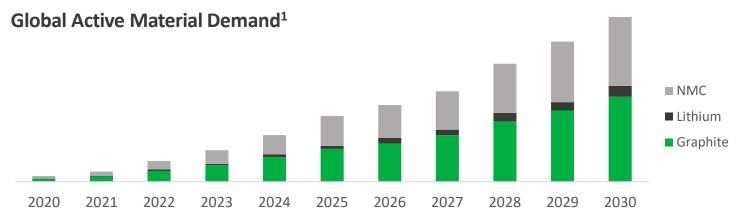


Localization Impact expectation on Graphite Pricing yet to Materialize



Graphite Pricing Tailwinds

Factors impacting future prices include the impact of market localization, security of domestic supply premiums, tax credits, section 301 tariffs.



Forecasted to Grow ~15x

The global market for active materials is forecasted to grow by a factor of 15 from 2021 to 2030. By weight, graphite is the primary active material of all critical materials.

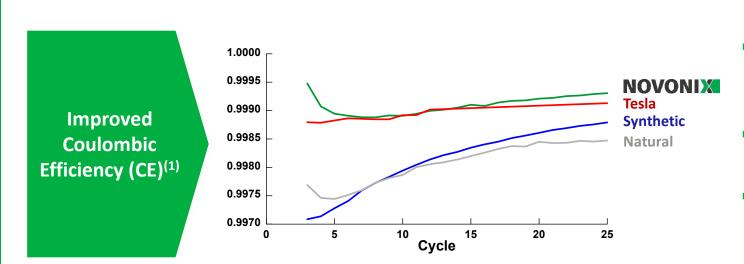
1- Global active material demand ramp up (million tons) based on electric vehicle sales figures.

Other active materials include Nickel, Manganese and Cobalt.

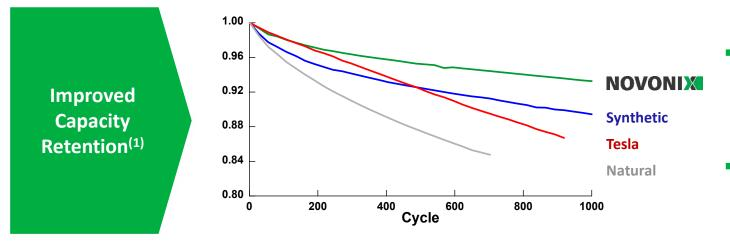
Source: Bloomberg, PWC, Shanghai Metal Markets



NOVONIX Anode Material Outperforms In Head-to-Head Testing



- NOVONIX offers improved Coulombic Efficiency (CE) compared to industry leading materials (including a Tesla Model S cell used as a reference benchmark)
- CE measures the electrochemical stability of the materials in the battery
- The higher the CE, the longer the battery life

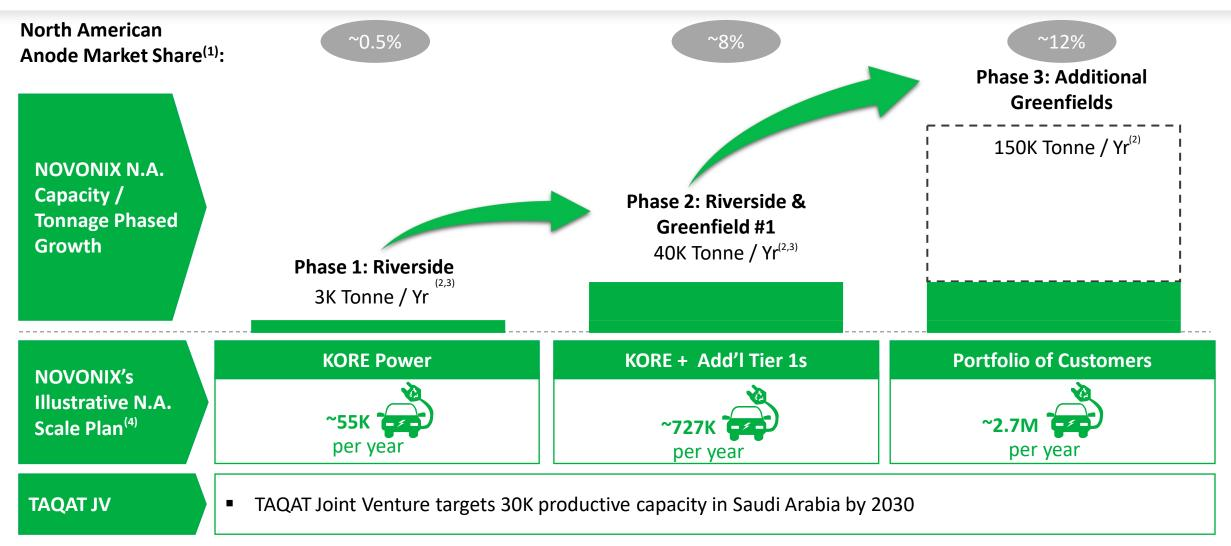


- NOVONIX offers improved capacity retention compared to industry leading materials (including a Tesla Model S cell used as a reference benchmark) as expected from higher coulombic efficiency
- Better capacity retention means less range loss over time for an electric vehicle

1. Data based on internal measurements taken as part of verificiation process.



Phased Growth Plan Matches Customer Demands



- (1) Market share based off implied North American graphite demand in 2025, and 2030. Source: Benchmark Mineral Intelligence Gigafactory Assessment April 2023. Based on announced capacity. Assumes full utilization.
- (2) Company expectations aligned with customer contracts and anticpated customer demand, which may or may not materialize
- (3) KORE Power agreement to supply Koreplex anticipates a ~3,000 tonne per annum delivery rate in 2H 2024 ramping to ~12,000 tonne per annum rate in 2028.
- (4) Assumes 55kg of graphite per EV.



NOVONIX Anode Materials Phase 2: Greenfield Site Selection Underway

Greenfield Plan Overview

- A new Greenfield facility is planned to support an initial 30,000 tonnes per annum (tpa) by 2025, with potential to expand up to 75,000 tonnes
- Site selection process currently underway with several jurisdictions currently being considered
- NOVONIX was selected for US\$150 Million in DOE grant funding to support buildout of this facility for domestic production of highperformance, synthetic graphite anode materials

Site Rendering







U.S. Legislation Providing Direct Support to NOVONIX's Business Plan

Section 301 Tariffs

- In August 2017, the Office of the United States Trade Representative (USTR) launched an investigation into China's allegedly unreasonable and discriminatory trade practices under Section 301 of the Trade Act of 1974. The tariff exclusion "necessity review" was extended in December 2022 until September 2023.
- Section 301 includes a 25% tariff on artificial graphite imported from China to help remove unfair market distortions imposed by China's anticompetitive behaviors and size advantage in the battery materials sector.

IRA Tax Credits & Consumer Credit

- Inflation Reduction Act of 2022 ("IRA") includes an estimated \$369 billion in investments related to "climate change and energy security," including tax and other incentives to promote U.S. production of electric vehicles ("EVs"), renewable energy technologies, and critical minerals, representing the single biggest climate investment in U.S. history. Includes \$7,500 federal consumer tax credit for qualifying electric vehicles, starting in 2023 based on the origin of materials and localization of manufacturing
 - \$3,750 of the credit must meet critical minerals requirement The critical mineral credit requires certain thresholds of the percentage of the value¹ of the critical minerals in the vehicle's battery to be extracted or processed in the United States or from a country which has a free trade agreement in effect with the U.S. EV credit eligibility is disqualified if materials are used from foreign entities of concern starting in 2025.
 - \$3,750 from battery components The battery component requirement will be met if the percentage of the value of the components in the vehicle's battery that were manufactured or assembled in North America is equal to or greater than 50 percent in 2023 and increasing from that time.

DOE Loans

- DOE Loan Programs Office (LPO) has \$15.1 billion in loan authority to support the manufacture of eligible light-duty vehicles and qualifying components under the Advanced Technology Vehicles Manufacturing Loan Program (ATVM), authorized by the Energy Independence and Security Act of 2007, providing debt capital at U.S. Treasury rates.
- Entered Phase 2 of DOE LPO Loan process in late 2022. The loan, if received, would contribute toward funding the company's current expansion of battery materials capacity



NOVONIX Enters Joint Venture with TAQAT Development

Agreement Enhances Revenues and Secures Low-cost Input

- NOVONIX has agreed to form a Joint **Venture (JV) in the Kingdom of Saudi Arabia** to produce high-performance synthetic graphite
- JV will undertake FEED Study for the facility in its first year with the target to begin facility construction in 2024
- **NOVONIX** will contribute access its proprietary intellectual property to the JV for the production and sales of high-performance synthetic graphite in the (MENA) region
- JV will be made up of TAQAT holds 60 percent equity stake and NOVONIX holds a 40 percent stake with each party contributing their share of equity required for operating and capital costs for engineering and subsequent facility construction and operation



Chris Burns commented "The joint venture will leverage NOVONIX's existing work in North America and will allow us to more quickly scale our operations to extend our geographical reach to the global market".

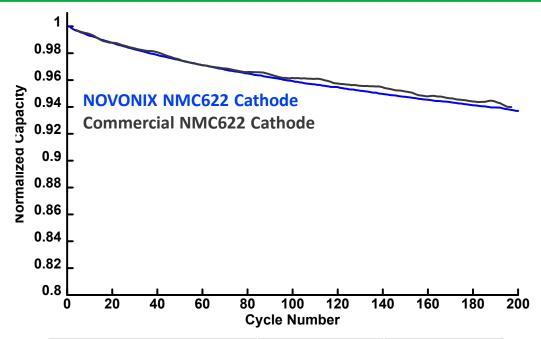






Cathode Cycle Performance Similar to Commercial Material

Full Cell Cycling Performance of NOVONIX Single Crystal NMC622




Product	Reference NMC622	NOVONIX NMC622
Capacity at c200 (%)	94.4%	94.1%
First Cycle Efficiency (%)	84.9%	84.9%

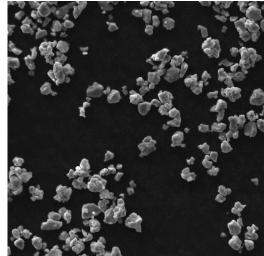
40°C; 1.2M LiPF₆ EC:EMC:DMC(25:5:70)+3VC; [Charge] : CC-0.33C; [Discharge] : CC-0.33C

Enhanced Production Process Yields Consistent Performance

- Normalized electrochemical results in 1Ah pouch cell show that NOVONIX NMC622 has comparable electrochemical performance to commercial NMC materials
- Higher nickel and cobalt free materials are also being made using our process technology



Reference NMC622

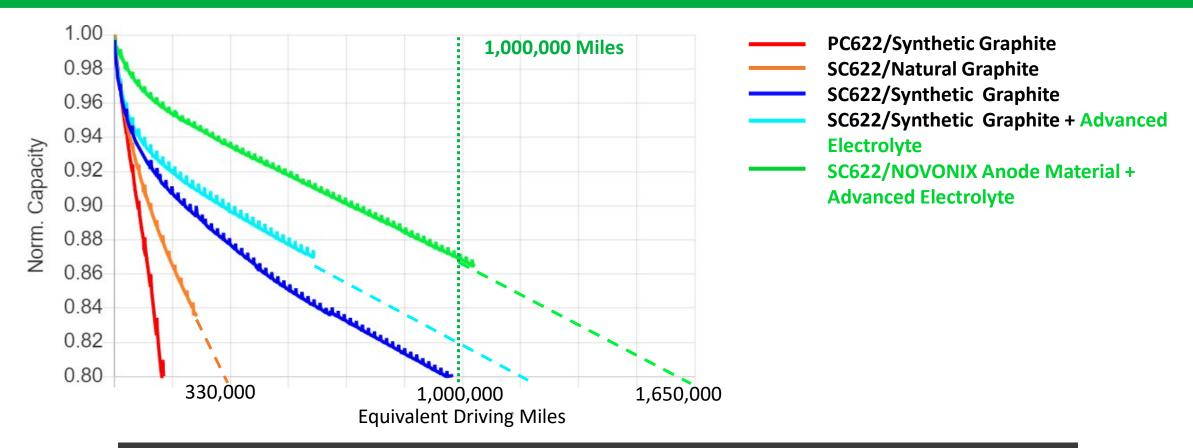


NOVONIX NMC622



NOVONIX's Battery Technology Paves the Way for the Next Generation

Demonstrated and Projected Performance Predicted to Exceed 1 Million Miles from ~2 Years of Test Data⁽¹⁾

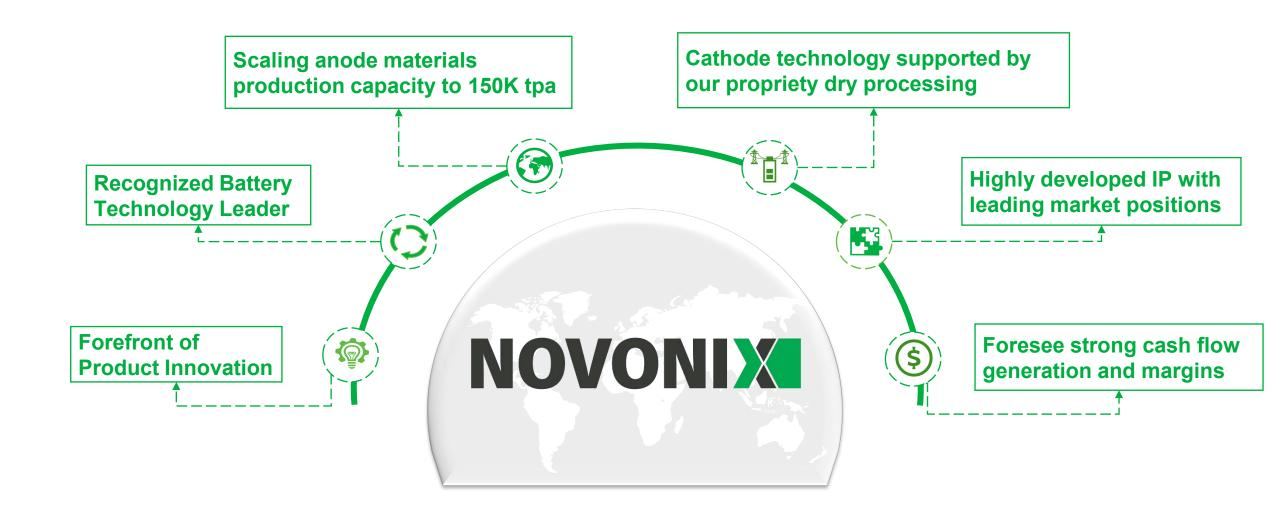


Building full cells for performance testing to demonstrate performance of NOVONIX anode, cathode, and electrolyte technologies in a single cell


^{1.} Data based on internal measurements taken as part of verification process. 40°C full depth of discharge cycling, Assumed 330-mile range. Projection lines shown for guidance. SC NCM622 shown here is Commercial SCC reference material.



Goals for the Future of NOVONIX







Our Leadership and Board of Directors

Leadership Team



Dr. Chris BurnsChief Executive Officer



Nick A. Liveris
Chief Financial Officer



Rashda Buttar
Chief Legal and
Administrative Officer



Danny DeasPresident | NAM



Darcy Macdougald
President | BTS



Christopher YorkSenior Vice President
Business Development



Suzanne Yeates
Financial Controller and
Co Secretary



Scientific & Technical Advisors

Dr. Jeff DahnChief Scientific Advisor



Dr. Mark ObrovacSponsored Researcher

Board of Directors



Admiral Robert J. Natter
Chairman &
Non-Executive Director



Tony BellasDeputy Chairman &
Non-Executive Director



Daniel AkersonNon-Executive Director



Ron Edmonds
Non-Executive Director



Zhanna Golodryga Non-Executive Director



Andrew N. Liveris AO

Non-Executive Director



Jean OelwangNon-Executive Director

Key leadership and technical experience:





























Strategic Relationship with KORE Power





KORE Power to invest \$1B in Buckeye

Highlights of Agreements

- KORE Power is a leading U.S. based developer of battery cell technology for clean energy industries
- NOVONIX and KORE Power have worked together since 2019 through NOVONIX's BTS division to improve and validate KORE's battery technology
- KORE announced on 29 July 2021 the intention to build KOREPlex, a one million square foot manufacturing that will support up to 12 GWh of battery cell production in Buckeye, AZ
- KOREPlex scheduled to begin production in 2024
- Through the signed Supply Agreement, NOVONIX will be the exclusive supplier of graphite anode material to KOREPlex which, when in full production, will be close to 12,000 tonnes per year of material
- NOVONIX invested \$25M USD to acquire a roughly 5% stake in KORE Power



NOVONIX Customer Progression Towards Supply Contract

Pre-A **SOP A Sample B** Sample **C** Sample **New Customers** Samples **Volumes** BTS provides 1 Kg to 10 Kg Material must Material must Material must Contracted test sample for meet basic equal or be produced at Volumes ramped strategic connections physical and outperform requirements mass production to meet versus reference scale through basic customer customer needs Hardware & electrochemical cell reference Reference of >10 QC testing performance material Services Reference of 1 Tonne continues to New Customer 10-100kg pilot Tonne/m Reference of >5 validate sample development (Production Tonne consistent though NAM for physical and Quantity) at (Production product quality Pilot Line scale complete Quantity) electrochemical and cell performance

NOVONIX BTS provides a unique customer pipeline and testing capabilities facilitating anode product R&D and customer qualification



Sample

Size and

Reference

Comparison of Anode Characteristics

Natural Graphite

Synthetic Graphite

Silicon Composite



Hard Carbon

Specific

Scale Cost

ESG Profile

Specific Safety

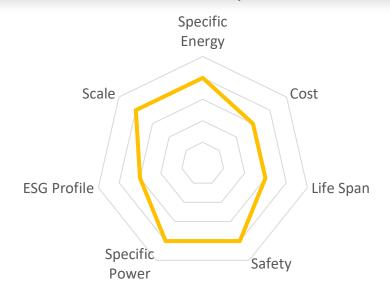
Power

Source: NOVONIX representative evaluations

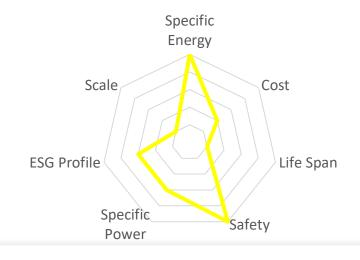


Silicon Rich





Solid State

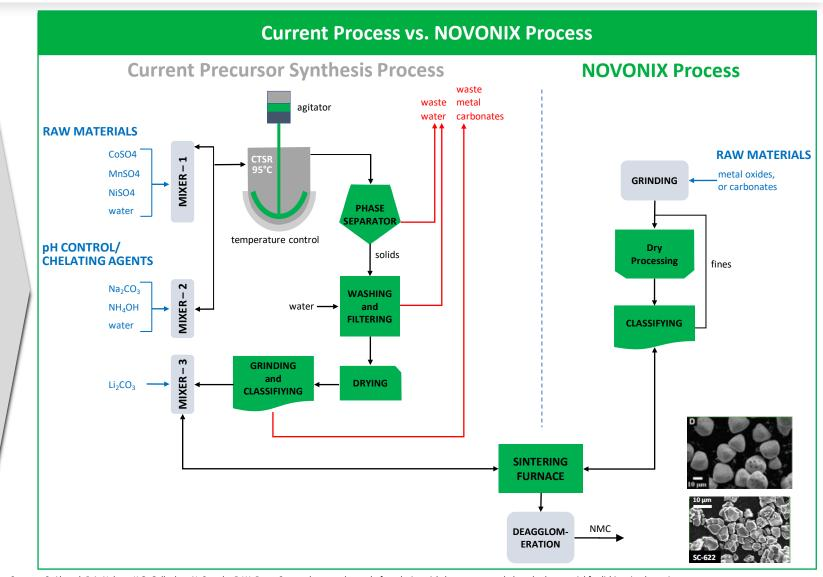




NOVONIX Cathode Synthesis Process Produces High Nickel Cathode Material at Lower Cost with no Water Waste

Cathode Synthesis Development Overview

- Cathode material represents about 30% of the cost of a battery cell
- In 2021 the global cathode market size value was US\$19B, with a forecasted revenue of US\$33B by 2030¹
- Current synthesis process is complex, produces water waste and is costly
 - 15,000 liters of water waste is generated per tonne of cathode material²
- With multiple patent applications filed, NOVONIX's dry process technology delivers:
 - Higher yields at lower costs
 - No water waste
 - High Nickel cathode materials



1. Emergen Research:https://www.emergenresearch.com/industry-report/cathode-materials-market. 2 J.Power Sources: S. Ahmed, P.A. Nelson, K.G. Gallagher, N. Susarla, D.W. Dees. Cost and energy demand of producing nickel manganese cobalt cathode material for lithium ion batteries



Inflation Reduction Act of 2022 Details

IRA Tax
Credits &
Consumer
Credit

- The IRA includes several provisions aimed at bolstering domestic supply chains and the production of critical battery materials.
 These include:
 - \$7,500 federal consumer tax credit for qualifying electric vehicles, starting in 2023 based on the origin of materials and localization of manufacturing
 - \$3,750 of the credit must meet critical minerals requirement The critical mineral credit requires certain thresholds of the percentage of the value¹ of the critical minerals in the vehicle's battery to be extracted or processed in the United States or from a country which has a free trade agreement in effect with the U.S.² EV credit eligibility is disqualified if materials are used from foreign entities of concern starting in 2025.
 - \$3,750 from battery components The battery component requirement will be met if the percentage of the value of the components in the vehicle's battery that were manufactured or assembled in North America is equal to or greater than 50 percent in 2023 and increasing from that time.
 - New production and "advanced manufacturing" tax credits
 - Section 45X provides a 10% tax credit which is available to producers of electrode active materials (measured as a percentage of total cost of production).
 - Expands section 48C to provide \$10 billion in tax credits. The tax credit is 30 percent of the amount invested in new or upgraded factories to build specified renewable energy components.
 - \$500 million appropriation for "enhanced" use of the Defense Production Act economic support under banner of national security.
 - \$40 billion authorized for increased loan guarantees under Title XVII of the Energy Policy Act of 2005.

² Treasury and the IRS also expect to propose that the term encompasses, at minimum, the comprehensive trade agreements of the United States with the following countries: Australia, Bahrain, Canada, Chile, Colombia, Costa Rica, Dominican Republic, El Salvador, Guatemala, Honduras, Israel, Jordan, South Korea, Mexico, Morocco, Nicaragua, Oman, Panama, Peru and Singapore.



¹ This required percentage increases annually from 40 percent for a vehicle that is placed in service in 2023 to 50 percent in 2024, 60 percent in 2025, 70 percent in 2026, and 80 percent after 2026.

NOVONIX Enters "Phase 2" of DOE Loan Programs Office Process

Department of Energy Loan Programs Office


- DOE Loan Programs Office has \$15.1 billion in loan authority to support the manufacture of eligible light-duty vehicles and qualifying components under the Advanced Technology Vehicles Manufacturing Loan Program (ATVM), authorized by the Energy Independence and Security Act of 2007, providing debt capital at U.S. Treasury rates.
- In late 2022, NOVONIX formally submitted its application for a loan under the ATVM program. The loan, if received, would contribute toward funding the company's current expansion of battery materials capacity for the production of synthetic graphite to support the United States EV and ESS supply chain.

DOE LPO Loan Process



Pre-Application Consultations

Meet with LPO for no-fee, preapplication consultations, including discussions on the application process and the proposed project.



Less Variable Timing
Timing for these stages
is largely fixed, with
targeted timelines.

Formal Application Submission

Title 17: Submit Part I application to determine technical eligibility (innovation and greenhouse gas emissions calculation). There is no review of business plan or financial structure in Part I. If invited, submit more thorough Part II application to determine project viability and ability to move into due diligence.

ATVM: Submit single application to determine basic eligibility and project viability.

TELGP: Tribal borrower engages with a commercial lender. Lender applies for a loan guarantee on behalf of Borrower and project.

Due Diligence & Term Sheet Negotiation

Title 17 & ATVM: Enter confirmatory due diligence and negotiate term sheet.

TELGP: Borrower, Lender, and DOE engage in confirmatory due diligence and term sheet negotiation.

All Programs: Any thirdparty advisor costs are paid for by the applicant.

Credit Approval Process

Formal approval process of the term sheet, including interagency consultations.

Conditional Commitment

An offer by DOE of a term sheet to the borrower for a loan or loan guarantee subject to the satisfaction of certain conditions.

Loan Closing & Project Monitoring

Negotiate and execute loan documents using the approved term sheet. Loan closing and funding are subject to conditions precedent in the executed loan documents.

Applicant pays applicable costs and fees. After loan closing, LPO monitors the loan.

Source: DOE Loan Programs Office Website



Contact Information

NOVONIX Anode Materials

1029 West 19th Street, Chattanooga, TN 37408 USA



353 Corporate Place Chattanooga, TN, 37419 USA



NOVONIX Battery Technology Solutions

177 Bluewater Road Bedford, NS B4B 1H1 Canada



110 Simmonds Drive Dartmouth, NS B3B 1N9 Canada



Send all investor queries to: ir@novonixgroup.com

